#### Data Sheet



#### Features:

- No UV or IR light radiation.
- Provide 45° beam angles.
- Easy Installation:
  - Using Existing MR16 GU5.3 bi-pin Fixture
- Very Low Power Consumption: Less than 4 Watts
- Long lifetime: 25000 hours (L<sub>70</sub>).
- Sturdy Construction:
  UV Stabilized PMMA Lens and Aluminium Alloy Lamp Shell.
- High CRI: 70-85
- Correlated Color Temperature:2700-12000K
- Replaces MR16 Halogen Bulbs up to 30 Watts
- Operating temperature:  $-20^{\circ}C \sim +60^{\circ}C$ .
- 12V AC/DC input.

#### Benefits:

• Energy Cost Savings:

Over 60% Compared to Incandescent.

• Solid-State:

High-Shock & High-Vibration Resistant, Both Electrical and Mechanical

- Eco-Friendly: No Mercury, No Lead Content
- No Hazardous Emissions:

No UV or IR Radiation

- Constant Light Output:
- Even Lighting, Non-Halation

## Application:

- Track Lighting
- Accent / Spot Lighting
- Display / Cabinet / Kiosk Lighting
- Architectural Lighting
- Art Gallery and Museum Lighting
- Other Lighting

MR16-HXX1W3R4 AC/DC 12V 4W

## Product Specifications:

Lens	PMMA		
Lamp Shell	Aluminium Alloy		
Input Voltage	12V AC/DC		
Base Type	GU 5.3 Bi-Pin		
Wattage	4W		
Power Factor	PF≧0.7		
Operating frequency	50-60Hz		
Operating Temperature	-20°C ∽ +60°C		
Storage Temperature	-30°C ∽ +70°C		
Net Weight per piece (Kg)	0.033Kg		
Certification	CE Approved; RoHS Compliant		

## Product Selection Guide:

Product	Beam Angle	Total Lumens	ССТ	Color	CRI
MR16-HWW1W3R4	45°	230±5%	2700-3500K	Warm White	≧80
MR16-HW1W3R4	45°	260±5%	6000-6500K	White	≧70

# MR16-/ H /XX/1W/3/R4

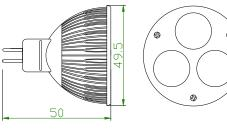
1 2 3 4 5 6 7

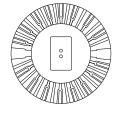
- ① MR16: Product Type.
- ② H: High Power LED Series
- ③ XX: W(White) WW (Warm White)
- 4 1W: The single LED power is 1W

- (5) 3: 3 pcs of LEDs
- ⑥ R: AC/DC 12V
- ⑦ 4: Crust type

#### Data Sheet

## Product Dimensions:

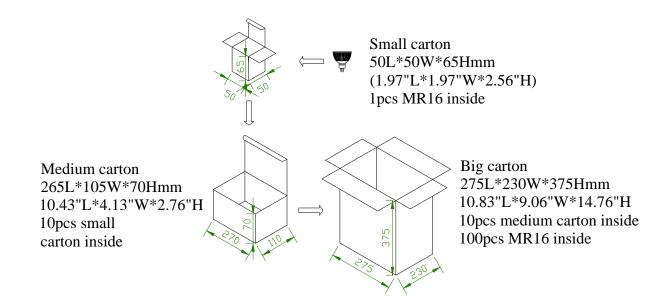




#### Notes:

- 1. All dimensions unit in mm
- 2. Tolerances are  $\pm 0.5$ mm unless otherwise noted.

## Package Dimension



MR16-HXX1W3R4

AC/DC 12V 4W

MR16-HXX1W3R4 AC/DC 12V 4W

#### Data Sheet

## Installation Instructions and Warnings:

- Turn off power before inspection, installation, or removal.
- Not for use where exposed to the weather
- Do not use in totally enclosed fixtures.
- Not for use with dimmers.
- Please make sure to use a suitable adapter. Please mind the minimum load of your adapter.
- 1A adapter (For Single MR16 lamp): Input Voltage: AC 100-240V Adapter Output Voltage: AC/DC 12V Operation Range: 90 – 264VAC Input Current: 0.3-0.16A

The maximum input current is measured at maximum load: 0.3A@ 100~240VAC